

# Storyboard- Entering Probation and Judicial Diversion Episodes

This storyboard demonstrates how to enter Probation and Judicial Diversion Episodes.

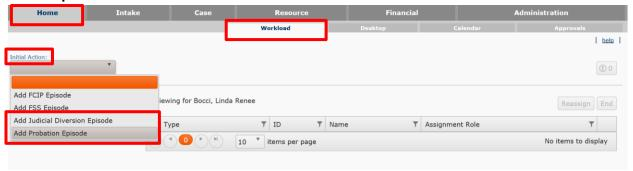
#### **Table of Contents**

Entering Probation/Judicial Diversion Episodes	2	
•		
Adding a Probation or Judicial Diversion Episode	3	

### **Entering Probation/Judicial Diversion Episodes**

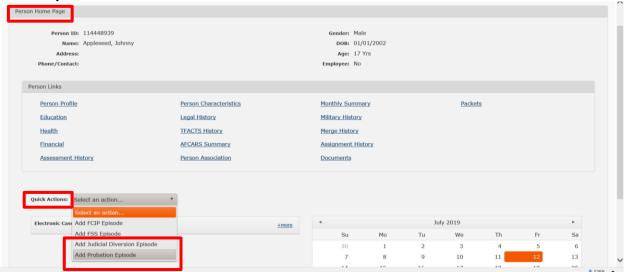
There are two ways to open a **Probation** or **Judicial Diversion** type episode depending on whether the youth already exists in TFACTS or needs to be added as a new person. An intake is no longer needed either way.

- Perform a **Person Search** for the youth.
- If the youth doesn't exist in TFACTS, navigate to the **Home/Workload** screen.
- Click the **Initial Action** drop-down.
- Choose the appropriate action, either **Add Probation Episode** or **Add Judicial Diversion Episode**.



#### OR

- If the youth already exists in TFACTS, click **Select** by the name.
- On the youth's **Person Home Page**, click the **Quick Actions** drop-down.
- Choose the appropriate action, either **Add Probation Episode** or **Add Judicial Diversion Episode**.



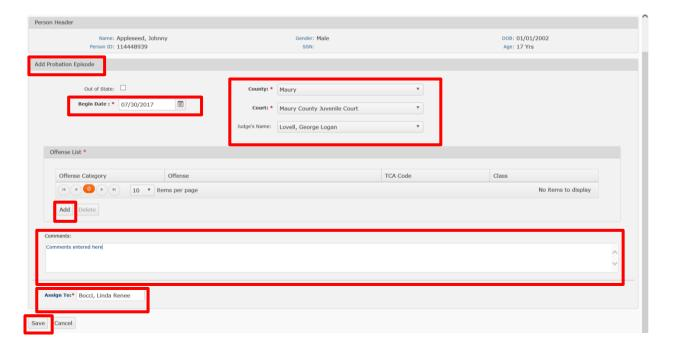
Continue to the next sub-topic

## Adding a Probation or Judicial Diversion Episode

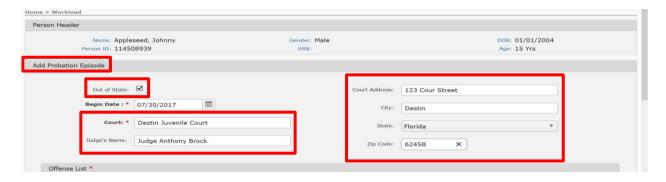
Whether adding from the **Home/Workload** screen for a new youth or adding to an existing youth's **Person Home Page**, the following steps will be the same.

In this demonstration, the youth had a TFACTS record. On the youth's **Person Home Page**, under **Quick Actions**, **Add Probation Episode** is chosen.

- The Add Probation Episode (or Add Judicial Diversion Episode) screen appears.
- Enter the required information in the **Begin Date**, **County**, **Court**, and **Judge's Name** fields (**Judge's Name** is not a required field).
- Enter **Comments** as needed (not required).
- Enter **Assign To** by typing the worker's **last name**, **first name** and select worker from the list.
- Do not click **Save** yet.
- Click Add under Offense List.

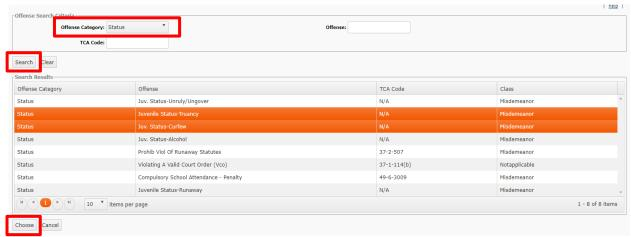


**NOTE:** The **Out of State** check box may be used for non-Tennessee courts. Name of **Court** (required), **Judge's Name**, **Court Address**, **City**, **State**, and **Zip Code** are all free-text fields.



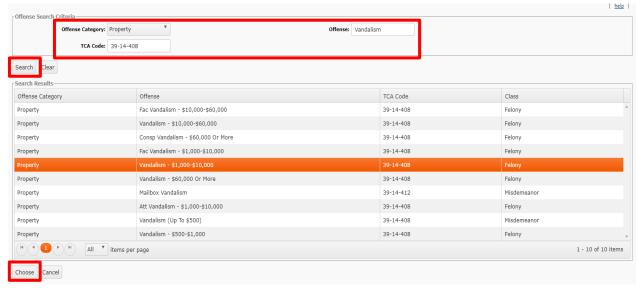
In the **Offense Search Criteria** screen there are three search options.

- Enter one, two or all three fields for a more detailed search.
  - Offense Category field provides a drop down of all types of offenses; the Offense Category of Status was used to search for all Status-type offenses.
  - o **Offense** field is a free-text field, type a word, or parts of a word, to search.
  - TCA Code field allows the offense's code number to be entered.
- Click Search.
- Click to highlight the Offense line. Multiple offenses may be chosen by clicking either the Shift key or Ctrl key.
- Click Choose.



To add an additional offense, perform a detailed search with the search criteria seen below using the **Offense Category**, the **Offense** (free text) field, and the **TCA Code** field.

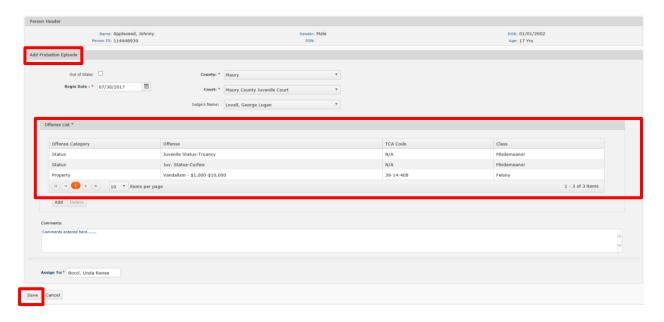
- Click Search.
- Click to highlight the **Offense** line.
- Click Choose.



On the Add Probation Episode screen, the three Offenses that were added now display.

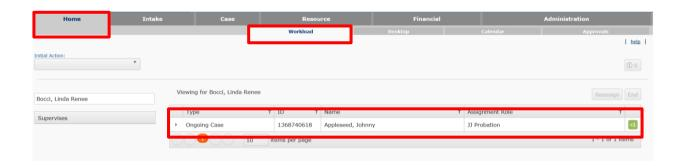
**NOTE:** If an **Offense** needs to be deleted, choose the line and click **Delete**.

- Add any additional offenses by clicking the **Add** button.
- If the order is complete, click **Save.**



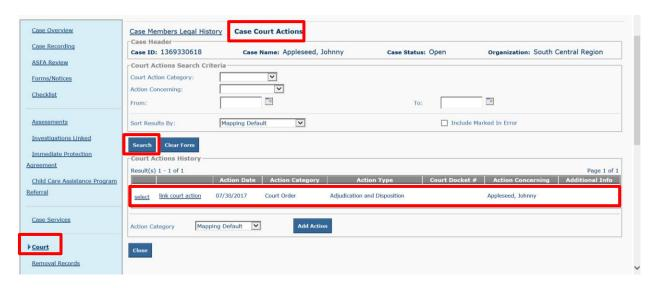
The **Person Home Page** displays.

 Navigate to the Home/Workload screen, the JJ Probation assignment displays. If this has been a Judicial Diversion Episode, a Judicial Diversion assignment type would display.



• In the family case, on the <u>Court</u> link, on <u>Case Court Actions</u>, click **Search**. The **Probation** order now displays with order type of **Adjudication and Disposition**. (If this was a **Judicial Diversion Episode**, the order type would be **Non-Custody**.)

**NOTE:** Once the **Probation** (or **Judicial Diversion**) **Episode** is discharged (see the **Discharging Probation and Judicial Diversion Episodes** storyboard) a **Discharge JJ** court order appears and is automatically linked to the original **Probation** (or **Judicial Diversion**) order.



You have completed this storyboard.